

# **QUANTUM LIQUID FUND**

An Open ended Liquid Scheme

#### Scheme Features An Open-ended Liquid Scheme Nature of Scheme **Investment Objective** The primary investment objective of the Scheme is to provide optimal returns with low to moderate levels of risk and high liquidity through judicious investments in money market and debt instruments. **Benchmark Index** Crisil Liquid Fund Index **Fund Manager** Mr. Pankaj Pathak (Since March 01, 2017) **Fund Manager's Total Experience** 8 yrs. Inception Date (Date of Allotment) April 7, 2006 **Current Expense Ratio Direct Plan** 0.26% - (0.22% Management Fees + 0.04% GST (18% GST on 0.22% Management Fees)

**Current Expense Ratio Regular Plan** 

Total Expense Ratio (Weighted Average for the Month) **Direct Plan Total Expense Ratio (Weighted Average for the Month)** 

**Regular Plan Investment Options** 

Minimum Application Amount (Under each Option)

Additional Investment: ₹ 500/- and in multiples of ₹1/- thereafter /50 units (For all options) **Declaration of Net Asset Value (NAV) Every Business Day** 

Processed through RTGS/NEFT mode on T +1 basis from the date of transaction where the investor's Bank details are available. **Redemption Proceeds** Processed through cheque on T+1 basis from the date of transaction where the required Bank details of investor are not available. Not Applicable

thereafter.

₹ 1/- thereafter.

Management Fees)

0.32% - (0.27% Management Fees + 0.05% GST (18% GST on 0.27%

Growth, Daily Dividend Reinvestment & Monthly Dividend Option – Two facilities (i) Dividend Re- Investment Facility, (ii) Dividend Payout Facility

Daily Dividend Reinvestment Option: ₹ 1,00,000/- and in multiples of

Upfront commission to distributors will be paid by the investor directly to the distributor, based on his assessment of various factors including

Growth Option: ₹ 5,000/-and in multiples of ₹ 1/-thereafter.

Monthly Dividend Option: ₹ 10,000/-and in multiples of ₹ 1/-

0.23% (Inclusive of Statutory Levies and Taxes)

0.28% (Inclusive of Statutory Levies and Taxes)

the service rendered by the distributor.

Entry/ Sales Load

Exit Load

Product	Labeling

Troduct Edocimb		
Name of the Scheme	This product is suitable for investors who are seeking*	Riskometer
Quantum Liquid Fund (An Open- ended Liquid Scheme)	<ul> <li>Income over the short term</li> <li>Investments in debt / money market instruments</li> </ul>	Investors understand that their principal will be at Low risk

Nil

\*Investors should consult their financial advisers if in doubt about whether the product is suitable for them.

Tax on Capital Gains *	Resident Individuals & HUF FII's / Overseas Financial Partnership Firm Non Re Organisations		Non Resident Indians	Indian Companies	Foreign Companies	
Long Term	20% with Indexation	10% without Indexation	20% with Indexation	10% without Indexation (on transfer of long term capital assets being unlisted securities)	20% with Indexation	10% without Indexation (on transfer of long term capital assets being unlisted securities)
Short Term	Maximum 30%	30%	30%	Maximum 30%	30%	40%

#The mentioned Tax Rates shall be increased by applicable surcharge, if any Education Cess @ 2% and Secondary higher education cess @ 1% where ever as applicable. Equity oriented schemes will also attract Securities Transaction Tax (STT) @ 0.001% at the time of redemption and switch to other schemes. TRANSACTION CHARGES: No Transaction Charges shall be deducted from the investment amount for applications received in the Regular Plan.



1

# Quantum Liquid Fund Performance as on November 30, 2017

For other Schemes Managed by Mr. Pankaj Pathak please see **page no.4** Mr. Pankaj Pathak is the Fund Manager effective from March 01,2017.

## Performance of the Scheme

Period	Scheme Returns (%)	Crisil Liquid Fund Index Returns (%)	Crisil 1 year T-bill Index Returns (%)	Current Value ₹ 10,000 Invested at the beginning of a given period		
Quantum Liquid Fund - Direct Plan - Growth Option				Scheme Returns (₹)	Crisil Liquid Fund Index Returns (₹)	Crisil 1 year T-bill Index Returns (₹)
November 23, 2017 to November 30, 2017 (7 Days)*	5.71	6.20	8.62	10,011	10,012	10,017
November 15, 2017 to November 30, 2017 (15 Days)*	5.79	6.13	7.87	10,024	10,025	10,032
October 31, 2017 to November 30, 2017 (1 Month)*	5.76	6.33	6.64	10,047	10,052	10,055
November 30, 2016 to November 30, 2017 (1 year)**	6.02	6.62	5.67	10,602	10,662	10,567
November 30, 2014 to November 30, 2017 (3 years)**	6.99	7.53	7.24	12,249	12,435	12,336
November 30, 2012 to November 30, 2017 (5 years)**	7.70	8.14	7.21	14,497	14,794	14,168
November 30, 2010 to November 30, 2017 (7 years)**	8.05	8.19	7.18	17,199	17,363	16,258
November 30, 2007 to November 30, 2017 (10 years)**	7.63	7.57	6.46	20,864	20,755	18,719
Since Inception (07th April 2006)**	7.57	7.45	6.29	23,409	23,115	20,376

#### Past performance may or may not be sustained in the future.

\* Simple Annualized.

\*\* Returns for 1 year and above period are Compounded Annualized Growth Rate (CAGR).

Different Plans shall have different expense structure.

Weighted Average Maturity as on November 30, 2017	(Days)	Brokerages & Commissions Details.	
At the end of the month	24	Brokerages on Investments for November 2017	NIL
Average during the month	29	Distributor Commissions paid during November 2017	₹ <b>388.52</b>
Modified Duration	22	Portfolio Yield	5.99%

Dividend History - Monthly Dividend option	Dire	ct Plan	Regular Plan			
Record Date		nd per unit(₹) Distribution Tax)	Net Dividend per unit(₹) (Post Dividend Distribution Tax			
	Individual Non Individual		Individual	Non Individual		
25-Sep-17	0.03134654	0.02880569	0.03101056	0.02849695		
25-Oct-17	0.03393154	0.03118116	0.03357000	0.03084893		
27-Nov-17	0.03696486	0.03396861	0.03654186	0.0335799		

NAV (as on November 30, 2017)	Direct Plan (₹/Unit)	Regular Plan (₹/Unit)		
Daily Dividend Option	10.0056	10.0042		
Growth Option	23.4087	23.4004		
Monthly Dividend Option	10.0105	10.0102		

AUM (as on November 30, 2017)	₹(In Crores)
Average AUM*	125.99
Absolute AUM	122.68

\*Cumulative Daily AuM /No of days in the month

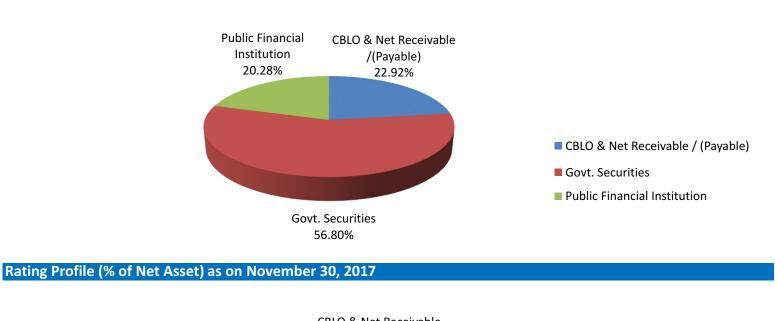


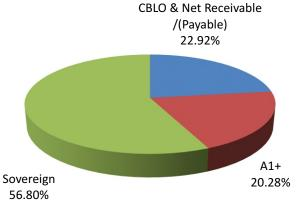


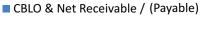
Name of Instrument	Rating	Residual Maturity (in days)	Market Value In Lakhs	% to Net Assets
DEBT INSTRUMENTS				
A) Listed /Awaiting listing on Stock Exchanges		NIL	NIL	NI
B) Privately Placed/Unlisted		NIL	NIL	NI
C) Securitized Debt Instruments		NIL	NIL	NI
Total of Debt Instruments			NIL	NI
MONEY MARKET INSTRUMENTS				
A) Commerical Papers (CP)				
1. National Bank For Agri & Rural CP (MD 08/12/2017)	CRISIL A1+	8	998.84	8.14
2. Export Import Bank of India CP (MD 22/01/2018)	CRISIL A1+	53	991.20	8.08
3. Rural Electrification Corp Ltd CP (MD 20/12/2017)	CARE A1+	20	498.42	4.06
Total of CPs			2,488.46	20.28
B) Treasury Bills (T-Bill)				
1. 91 Days Tbill (MD 14/12/2017)	Sovereign	14	1,995.77	16.27
2. 91 Days Tbill (MD 08/02/2018)	Sovereign	70	1,977.18	16.12
3. 91 Days Tbill (MD 07/12/2017)	Sovereign	7	1,498.53	12.22
4. 91 Days Tbill (MD 21/12/2017)	Sovereign	21	1,495.15	12.19
Total of T-Bills			6,966.63	56.80
C) Collateralised Borrowing & Lending Obligation (CBLO)*			2,783.18	22.69
Total of Money Market Instruments			12,238.27	99.77
Net Receivable / (Payables)			29.64	0.23
Grand Total			12,267.91	100.00

\* Cash & Cash Equivalents

Asset Allocation (% of Net Assets) as on November 30, 2017







- A1+
- Sovereign

3

## SCHEME PERFORMANCE - FUND MANAGER-WISE

PANKAJ PATHAK

### QUANTUM DYNAMIC BOND FUND

#### Mr. Pankaj Pathak effective from March 01, 2017

Period	November 30, 2016 to November 30, 2017 (1 year)		November 28, 2014 to November 30, 2017 (3 years)		November 30, 2012 to November 30, 2017 (5 year	
	Scheme Return %	CRISIL Composite Bond Fund Index Return (%)	Scheme Return %	CRISIL Composite Bond Fund Index Return (%)	Scheme Return %	CRISIL Composite Bond Fund Index Return (%)
Quantum Dynamic Bond Fund - Direct Plan - Growth Option	4.46	3.85	-	-	-	-

#### Past performance may or may not be sustained in the future.

Returns are calculated on the basis of Compounded Annualized Growth Rate (CAGR).

Different Plans shall have different expense structure.

Mr. Pankaj Pathak manages 2 schemes of the Quantum Mutual Fund.

The scheme has been in existence for more than 1 year but less than 3 years from inception.

The Factsheet Published as on 11 December 2017

